

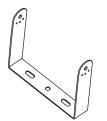
KT-RHLED-SM-2-KIT STEEL SURFACE MOUNT KIT

DESCRIPTION

Steel Surface Mount Kit I Includes Mounting Hardware

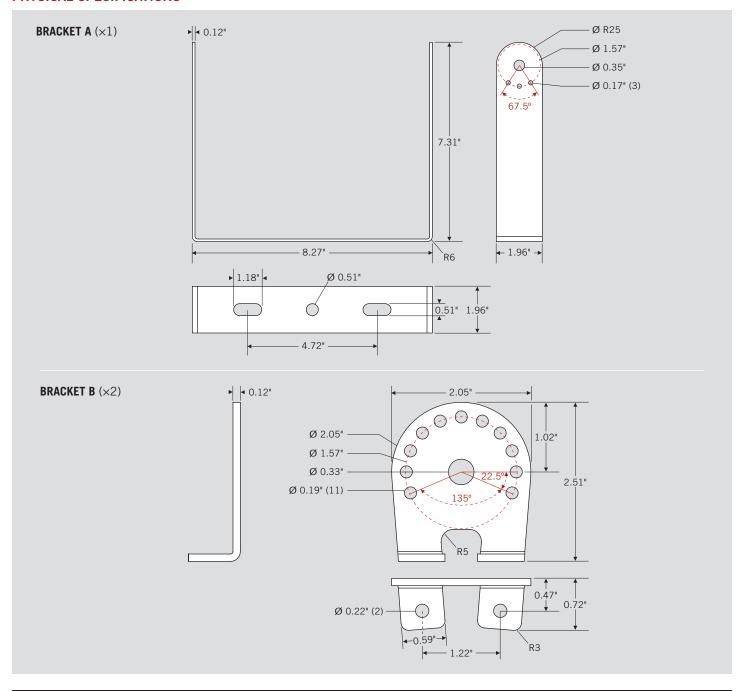
APPLICATION

For use with 150W Round High Bay Fixture





PHYSICAL SPECIFICATIONS

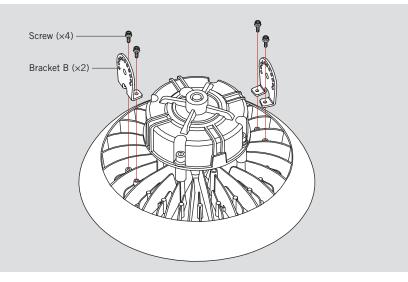




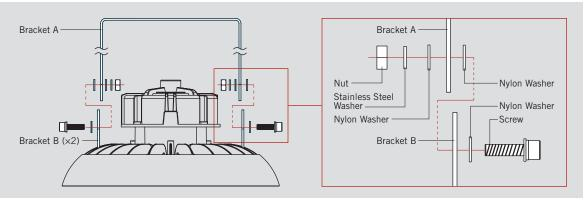
KT-RHLED-SM-2-KIT STEEL SURFACE MOUNT KIT

INSTALLING MOUNTING BRACKETS

1. Attach two brackets B to the lamp using 4 screws provided.



2. Attach bracket A to both brackets B using mounting hardware provided.



3. Adjust the angle of bracket A and then affix to each bracket B using mounting hardware provided.

