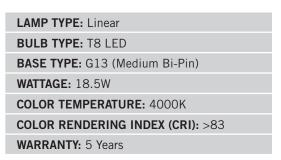




# KT-LED18.5T8-48GC-840-DX2

#### **DESCRIPTION**

18.5W T8 LED | 4000K | >83 CRI | High Efficiency | Single or Double-ended Wiring



#### PRODUCT FEATURES

- Replacement for Conventional Fluorescent Lamp
- Single or Double-Ended Wiring
- 50,000+ Hour Lifetime
- Approximately 40% More Energy Efficient that Standard F32T8 Lamps
- Environmentally Friendly: No Mercury Used
- Instant Startup
- Frosted Lens Eliminates Pixelation
- DLC Listed













- UL Classified
- Operating Temperature: -20°C/-4°F to 45°C/113°F
- Integral Driver (Isolated), Eliminates the Need for External Driver or Ballast
- 110+ Lumens per Watt
- Improved Lamp Durability with Shatterproof Coated Glass
- ETL Sanitation Listed NSF/ANSI Standard 2 Food Equipment

#### **OPERATING SPECIFICATIONS**

#### **ELECTRICAL CHARACTERISTICS**

Input Voltage	Power Consumption	Power Factor	Input Current
120-277Vac	18.5W	>0.9	0.15A @ 120V 0.07A @ 277V

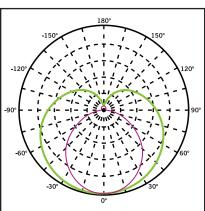
#### **RATED LIFE**

<b>L70 (Hours)</b> 50,000
---------------------------

#### PHOTOMETRIC CHARACTERISTICS

Color Temperature (CCT)	4000K	
Luminous Flux	2500 lm	
Color Rendering Index (CRI)	>83	
Efficacy	135 lm/W	
Beam Angle	240°	
Visible Light Area	325°	

#### POLAR CANDELA DISTRIBUTION



- 1. Violet Vertical Plane through Horizontal Angles (90-270)
- 2. Green Vertical Plane through Horizontal Angles (0-180)



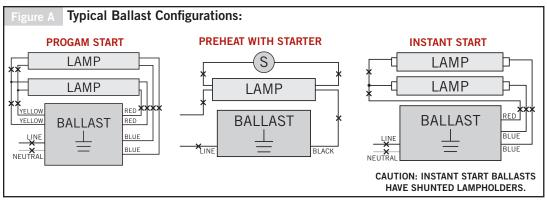


### KT-LED18.5T8-48GC-840-DX2

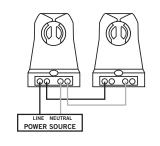
T8 LED LAMP

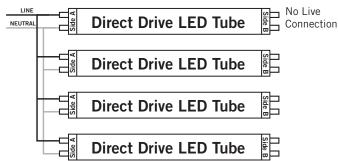
#### SINGLE-ENDED WIRING DIAGRAM

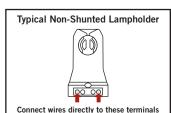
1. Cut all existing connections to ballast as shown below and remove ballast. See Figure A for typical ballast configurations. **Note:** Single-ended wiring requires non-shunted lampholders.



2. Re-wire fixture as shown below.







#### CAUTION: For Singleended wiring use only non-shunted lampholders.

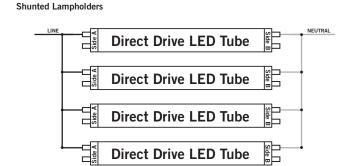
For Single-ended wiring, do not install product in a fixture with shunted lampholders (found in all fixtures using instant start ballasts). If the current lampholders are shunted, remove them and replace them with non-shunted lampholders. Make new connections directly to terminals as indicated above.

Keystone can provide any style replacement lampholders. Call us at 800-464-2680.

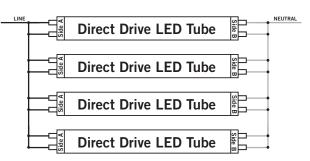
#### DOUBLE-ENDED WIRING DIAGRAM

- 1. Cut all existing connections to ballast as shown below and remove ballast. See Figure A above for typical ballast configurations.
- 2. Re-wire fixture as shown below. For Double-ended wiring, use either shunted or nonshunted lampholders.

Note: There should not be any exposed wires at the end of installation.



#### Nonshunted Lampholders







42.63"

47.15"


1.10"

## KT-LED18.5T8-48GC-840-DX2

T8 LED LAMP

#### PHYSICAL CHARACTERISTICS

#### **LAMP DIMENSIONS**



NOMINAL LENGTH: 48" BASE TYPE: G13 (Medium Bi-Pin)

#### **ORDERING INFORMATION**

ORDER CODE	PACKAGING STYLE	PACK QTY.	ITEM STATUS
KT-LED18.5T8-48GC-840-DX2-CP	Carton Pack (Egg Crate Packaging)	25	Quick Ship

#### **CATALOG NUMBER BREAKDOWN**

KT-LED18.5T8-48GC-840-DX2-CP

- 1 Keystone Technologies
- 2 LED Lamp
- 3 Wattage
- 4 Lamp Type
- 5 Nominal Length (Inches)
- **6** Glass Construction
- **7** 800 Series
- **8** Color Temperature
- 9 Single- or Double-Ended Wiring
- 10 Packaging Style